The **Traffic** Light System

What is your % attendance?







And what does it mean?


175 DAYS HOLIDAY A YEAR!!!

.....For family time, friends, visits, holidays, shopping, appointments....which leaves...

190	10 days	19 days	29 days	38 days	47 days
School	absence	absence	absence	absence	absence
days in each year	180	171	161	152	143
	days of	days of	days of	days of	days of
	Education	Education	Education	Education	Education
100%	95%	90%	85%	80%	75 %
Great Best chance of success Gets your child off to a flying start		Worrying Less chance of success Makes it harder for your child to make progress		Serious Concern Not fair on your child.	

Persistent Lateness

 You may have excellent attendance however it can also affect your education if you are regularly late for school



If you are 10 minutes late for school twice a week this means

- You are missing the equivalent of one letters and sounds lesson each week
- •Over a school year you are missing the equivalent of 2 days of school
- •Throughout your time at North Walsall Primary Academy you will miss the equivalent of nearly 3 weeks of school.

Try setting your alarm 10 minutes earlier in the morning

Expectations

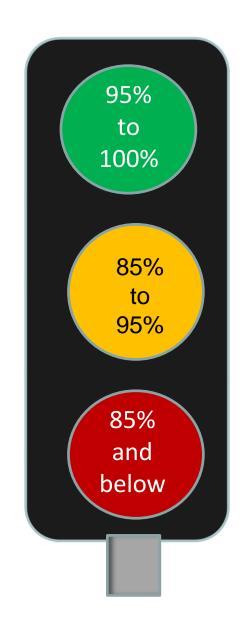
A year is 365 DAYS made up of...
190 days in school & 175 days holidays

In an ideal world we would like to see ...

- you all in school for 190 days
- you arriving promptly for registration no later than 8:50am
- realistically we expect you to be in school on time for at least 180 days

Why is this?

What's our sign telling you?



ON TARGET!


Green - 95% and over

SIGN = WELL DONE

Good attendance and punctuality- on target.

This is where you need to be!

They may have had the odd illness but nothing to worry about.... we all have them now and again.



UNDER TARGET Amber 85 - 95%


SIGN = CAUTION Attendance needs to improve

There may be issues:-

You may have had a prolonged illness, which is authorised and you are now back on track.

There may be something going on which may affect your attendance. This is a SIGN.....think about what's going wrong and contact the school.

Your LEARNING is being affected and you will need to catch up. So, ask your parents to speak to your teacher




RED 85% and below SIGN = WARNING!

Help needed to get back on track?

Urgent changes needed

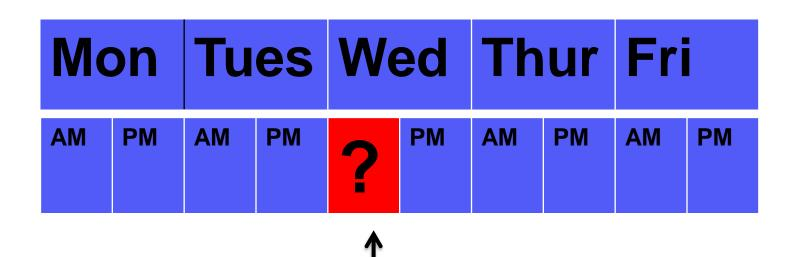
By this stage we will be aware of any issues and have been in contact with you.

It is likely that the Education Welfare Service will work closely with the school to help resolve any issues



Students with 90% attendance

This means that they are absent from lessons for the equivalent of **one half day every week.**



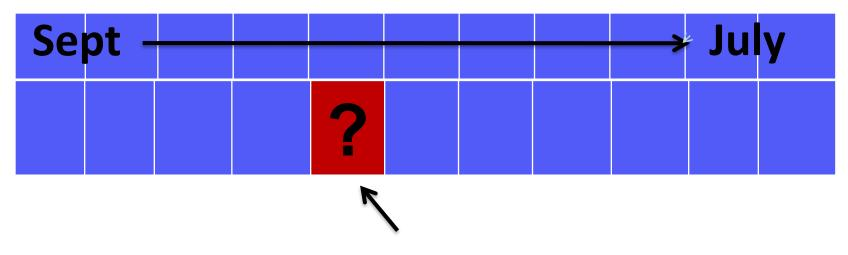
Absent half a day every week

90% attendance means that a student has missed the equivalent of

four whole weeks

of lessons in the school year.

38 school weeks



Absent for 4 weeks!

If a student has 90% attendance continually throughout their time at school, over 7 years they will miss the equivalent of about

three quarters of a school year

